Lyme Disease Surveillance in Canada

ANNUAL EDITION | 2018







TO PROMOTE AND PROTECT THE HEALTH OF CANADIANS THROUGH LEADERSHIP, PARTNERSHIP, INNOVATION AND ACTION IN PUBLIC HEALTH

Lyme Disease Surveillance in Canada: Annual Edition 2018

Également disponible en français sous le titre : Surveillance de la maladie de Lyme au Canada : Édition annuelle 2018

Suggested citation: Public Health Agency of Canada. Lyme disease surveillance report: Annual Edition, 2018. Ottawa, Canada. August, 2023.

To obtain additional information, please contact: Public Health Agency of Canada Address Locator 0900C2 Ottawa, ON K1A 0K9 Tel.: 613-957-2991 Toll free: 1-866-225-0709 Fax: 613-941-5366 TTY: 1-800-465-7735 E-mail: hc.publications-publications.sc@canada.ca

© His Majesty the King in Right of Canada, as represented by the Minister of Health, 2023

Publication date: August 2023

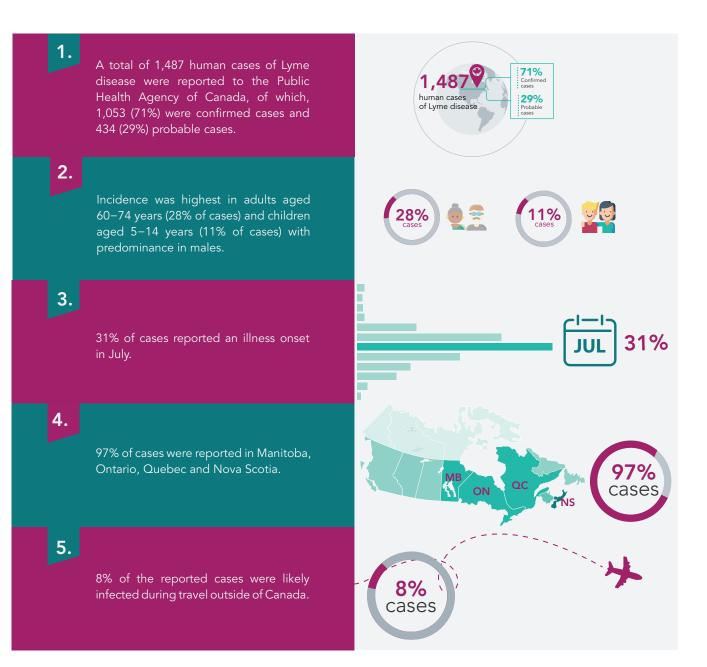
This publication may be reproduced for personal or internal use only without permission provided the source is fully acknowledged.

Cat.: HP37-46E-PDF ISBN: 2817-450X Pub.: 230084





2018 SURVEILLANCE HIGHLIGHTS



> INTRODUCTION

Vector-borne diseases are infectious diseases caused by bacteria, viruses and parasites, that spread between animals and humans. Lyme disease is a multisystemic infection which can lead to health issues such as erythema migrans rash, cardiac, neurologic or arthritic manifestations. It is caused by the bacterium Borrelia burgdorferi, which is transmitted by the bite of an infected tick; the blacklegged tick, lxodes scapularis, in Manitoba, central and eastern Canada and the western blacklegged tick, lxodes pacificus in British Columbia. The ticks become infected after feeding on infected small mammals or birds.

Over the past decade, the northward geographic range expansion of the blacklegged tick populations in southeastern and south-central Canada, in part due to climate warming, has resulted in an increase of the number of locally acquired Lyme disease cases. Surveillance for ticks and human Lyme disease cases are conducted using a <u>One Health</u> approach to minimize the burden of what has become the most reported vector-borne disease in Canada. This report focuses on the human component of Lyme disease surveillance, providing surveillance overview of data on cases reported in 2018.

> METHODS

Since becoming nationally notifiable in 2009, human cases of Lyme disease in Canada have been reported voluntarily to the Public Health Agency of Canada (PHAC) by provincial/territorial health ministries/agencies through the Canadian Notifiable Disease Surveillance System (CNDSS). Information collected through CNDSS include age, sex, and case classification (probable and confirmed case). In 2011, PHAC developed and implemented the Lyme Disease Enhanced Surveillance System whereby participating jurisdictions (eight provinces in 2018) report information additional to that collected by the CNDSS, including information on geographic location of infection acquisition, clinical features and laboratory results (1). Data obtained from provincial notifiable disease systems represent a snapshot at the time of data extraction and may differ from previous/subsequent reports, data displayed by provincial health authorities and from CNDSS. Cases reported to PHAC are classified using the national Lyme disease 2016 case definition (1).

> RESULTS

> Changes in Incidence amongst Years

In 2018, 1,487 human cases of Lyme disease were reported in Canada. Of those, 1,053 (70.8%) were confirmed and 434 (29.2%) were probable cases. From 2009 through 2017, the total reported Lyme disease cases increased from 144 to 2,025 (an incidence of 0.4 and 5.5 per 100,000 population, respectively) and then decreased by 26.6% to 1,487 in 2018 (an incidence of 4.0 per 100,000 population) (Figure 1).

Noteworthy, although the surveillance system does not collect information about the outcome of the cases, Manitoba recorded one death attributed to Lyme carditis in 2018 (2).

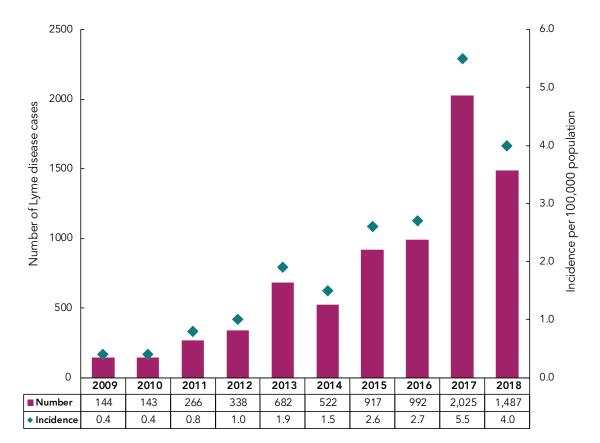


Figure 1. The number and incidence per 100,000 population of all reported Lyme disease cases in Canada per year from 2009 to 2018

> Geographic Distribution

Both locally and travel-acquired cases are reported to PHAC. The majority of all cases (96.7%) were reported from Ontario (n = 628), Nova Scotia (n = 451), Quebec (n = 305) and Manitoba (n = 54) (Figure 2). Nova Scotia was the province with the highest incidence (47.0 per 100,000 pop.) (Figure 2) which is 11.7 folds greater than the national incidence (of 4.0 per 100,000 pop.). The greatest decline in the reported cases from 2017 to 2018 was seen in Ontario where the number fell from 1,005 in 2017 (incidence of 7.1 per 100,000 pop.) to 628 in 2018 (incidence of 4.4 per 100,000 pop.); a decrease of 37%.

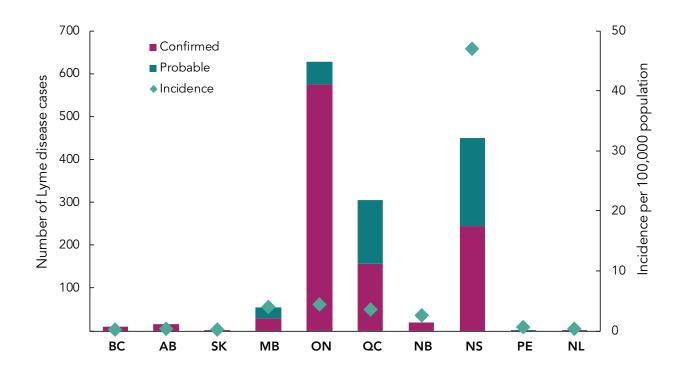


Figure 2. The number (confirmed and probable) and incidence¹ per 100,000 population of all reported Lyme disease cases in Canada by province of residence, 2018.

Note that probable cases are not reported in British Columbia and Saskatchewan. Furthermore, cases reported by Alberta, Saskatchewan, Prince Edward Island and Newfoundland & Labrador were travel-related only. Abbreviations: BC, British Columbia; AB, Alberta; SK, Saskatchewan; MB, Manitoba; ON, Ontario; QC, Quebec; NB, New Brunswick; NS, Nova Scotia; PE, Prince Edward Island; NL, Newfoundland & Labrador.

> Locally Acquired Cases

In Canada, Lyme disease cases were acquired in six provinces in 2018; British Columbia, Manitoba, Ontario, Quebec, New Brunswick and Nova Scotia (Figure 3).

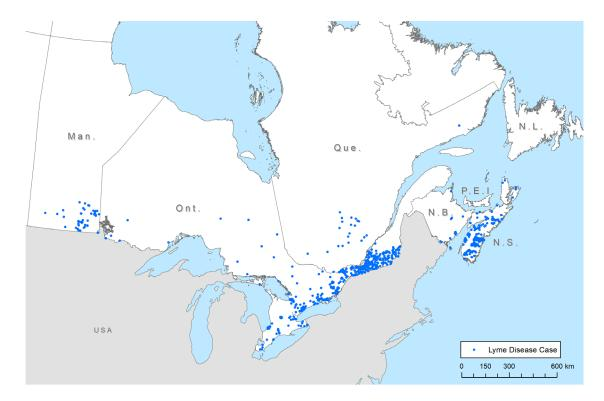


Figure 3. Reported locations of Lyme disease acquisition in Canada, 2018

Each dot on the map represents the probable location of infection acquisition, randomly distributed at the health region level for Quebec and at the census subdivision level for the other provinces. The majority of locally reported cases are concentrated in locations in southern Manitoba, southern and southeastern Ontario, southern Quebec and in Nova Scotia. Data on location of acquisition was available for 69% of the locally acquired cases. The data on location of acquisition at a sub-provincial level were not available for British Columbia. Furthermore, cases reported by Alberta, Saskatchewan, Prince Edward Island and Newfoundland & Labrador were travel–related only.

> Travel-Related Cases

Lyme disease is mostly acquired in parts of Canada where blacklegged tick populations are established (i.e., atrisk areas) or during travel in countries where the disease is endemic. In 2018, the information of travel-history was available for 1,217 Lyme disease cases. Of these, 100 cases (8.2%) were likely infected during travel outside of Canada and were probably acquired either in the USA (51 cases), or in Europe (49 cases).

> Demographic Characteristics

In 2018, information on age and sex was available for 1,115 cases (75.2%). The average age of reported Lyme disease cases was 47 years old. The highest incidence of reported Lyme disease was in adults aged 60–74 and in children aged 5–14 (Figure 4), representing 27.7% and 11.4% of all cases, respectively. Except for the 75–79 age group, incidence in males was higher than in females, and overall, 58.1% of reported cases were males.

> Seasonality

In 2018, Lyme disease cases were reported in every month, however, 95.3% of the cases occurred from May through November. More than 69% of the cases had symptom onset during the summer months of June (22.8%), July (30.8%) and August (16.2%) (Figure 5).

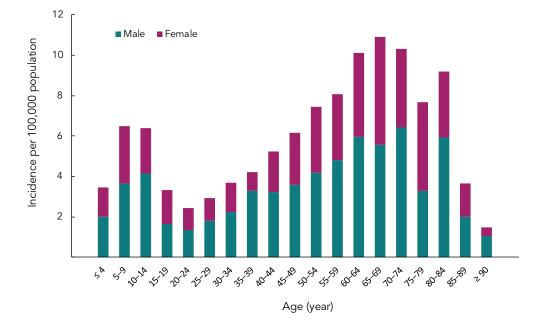
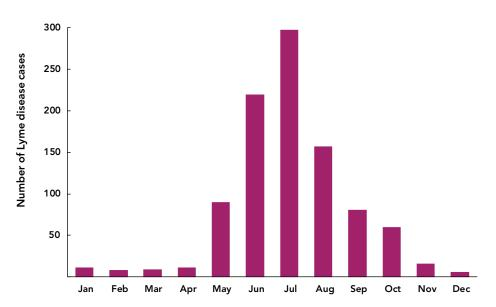


Figure 4. Incidence¹ per 100,000 population of Lyme disease cases by age group and sex in Canada, 2018

Figure 5. Month of illness onset² of Lyme disease cases acquired in Canada, 2018



¹The denominators used to calculate the incidences were obtained from Statistics Canada, population estimates on July 1ª.

² Month of illness onset is the month when symptoms first occurred.

> DISCUSSION

In 2018, ten provinces reported 1,487 cases to PHAC representing a decrease of 26.6% compared to the previous year. Impacts of human activities, climate and landscape changes can influence the human infection risk on the long term. However, change in the frequency of human exposure, infection, detection and reporting of cases may vary amongst years. Environmental and human behavioural factors may have caused a reduction in the risk of acquiring infection in 2018, as was seen in 2014. Similar interannual variations have been seen in surveillance data in the US (3), and these may be due to interannual variations in weather that affect tick activity and survival (4), or time spent doing outdoor pursuits by the public (5). To some extent, this may also reflect efforts by the different Canadian public health authorities at the federal, provincial/territorial and local levels, to enhance prevention of Lyme disease, including promotion of measures to prevent tick bites, and increase the availability of post-tick bite antimicrobial prophylaxis in some jurisdictions (6, 7). Despite the 2018 decrease in the number of reported cases, long-term risk of human infection is increasing (8, 9) in part because of the warming climate that drives the northward range expansion of the blacklegged ticks in eastern Canada. In addition, as for any surveillance system, it is likely that there is some underreporting (10) because some cases may be undetected or not reported.

In 2018, children aged 5–14 years and adults aged 60–74 years are the age groups with apparently higher risk of acquiring Lyme disease, while for nearly all age groups incidence was higher in males. Age and sexbased variation in risk may be related to behavioural or occupational/recreational risk factors, which lead to higher likelihood of tick bites and Lyme disease transmission (3, 10, 11). It would be worthwhile for public health programs to target these at-risk groups to increase their vigilance and adoption of preventive measures in order to reduce the risk for Lyme disease in areas where the vector ticks are present (learn about <u>Prevention of Lyme disease</u> on the Canada.ca Webpage).

Lyme disease cases were observed in every month in 2018; however, most had symptom onset from May to November and there were distinct peaks in cases during the summer months when nymphal ticks are most active (12, 13) and people are most likely to be engaged in outdoor activities. However, illness onset occurred throughout the year, which would be consistent with the onset of manifestations of disseminated Lyme disease some months post–infection (14) (learn about Lyme disease, its causes, symptoms, risks, treatment and prevention on the Canada.ca Webpage). Health care providers should be aware that Lyme disease cases can occasionally be observed outside the peak activity period for ticks and as a result should not exclude Lyme disease diagnosis when there is evidence of compatible clinical manifestations.

The majority of reported cases acquired infection in locations in southern Manitoba, southern and southeastern Ontario, southern Quebec and in Nova Scotia, where the main vector of Lyme disease, the blacklegged tick is established (15) (for more details, see <u>where is the risk in Canada? on the Canada.ca Webpage</u>). However, some cases appear to have been acquired outside of known risk areas, which may indicate that, albeit at a low level, there is a real risk of acquiring Lyme disease from adventitious blacklegged ticks dispersed by migratory birds. In western



provinces, only British Columbia reported a few locally-acquired cases. In this province, the risk from infected western blacklegged tick (the other main vector of Lyme disease) remains stable compared with the provinces where blacklegged tick is established (16).

In 2018, where information on travel-history was available, the 100 travel-related cases acquired infection in the USA or Europe. Canadians travelling to endemic areas in the USA and Europe should be aware of outdoor activities that put them at increased risk and ensure the use of personal protection measures to prevent tick bites and Lyme disease (see Lyme disease prevention toolkit on the Canada. ca Website).

> PUBLIC HEALTH CONCLUSIONS

Lyme disease is the most frequently reported vector–borne disease in Canada. Although the number of cases dipped in 2018, it is anticipated that the number of reported Lyme disease cases will continue to increase in the future. This trend will be driven in part by local abundance of infected nymphal tick populations and by continued range expansion of tick populations in Canada.

The key findings of this report highlight the need for further development and implementation of targeted awareness campaigns designed to minimize the burden of Lyme disease in Canada.

> ACKNOWLEDGEMENTS

The Public Health Agency of Canada acknowledges the provincial and territorial partners for their participation to the Canadian Notifiable Disease Surveillance System and Lyme Disease Enhanced Surveillance System.

> REFERENCES

1. Gasmi S, Ogden NH, Lindsay LR, Burns S, Fleming S, Badcock J, et al. Surveillance for Lyme disease in Canada: 2009–2015. Can Commun Dis Rep. 2017;43(10):194-9.

2. Milena S, Richard R, Terence W. Fatal Lyme carditis presenting as fluctuating high-grade atrioventricular block. Can Med Assoc J. 2020;192(21).

3. Schwartz AM, Hinckley AF, Mead PS, Hook SA, Kugeler KJ. Surveillance for Lyme Disease–United States, 2008–2015. Morb Mortal Wkly Rep. 2017;66(22):1.

4. Berger KA, Ginsberg HS, Dugas KD, Hamel LH, Mather TN. Adverse moisture events predict seasonal abundance of Lyme disease vector ticks (Ixodes scapularis). Parasites & vectors. 2014;7(1):181.

5. Bouchard C, Dibernardo A, Koffi JK, Wood H, Leighton PA, Lindsay LR. Increased risk of tick-borne diseases with climate change. Can Commun Dis Rep. 2019;45:4.

6. Institut national de santé publique du Québec. Recommandation de prophylaxie postexposition de la maladie de Lyme [Internet]. 2017 [cited 21 Jan 2020]. Available from: https://www.inspq.qc.ca/publica-tions/2301.

7. Leeds Grenville & Lanark District Health Unit. Lyme disease prophylaxis algorithm for the Leeds, Grenville & Lanark area [Internet]. 2015 [cited 21 Jan 2020]. Available from: http://healthunit.org/wp-content/uploads/Attached_Tick_Prophylaxis_for_Lyme_Disease_Algorithm.pdf.

8. Gasmi S, Ogden NH, Ripoche M, Leighton PA, Lindsay LR, Nelder MP, et al. Detection of municipalities at-risk of Lyme disease using passive surveillance of Ixodes scapularis as an early signal: A province-specific indicator in Canada. PLoS One. 2019;14(2):e0212637.

9. Leighton PA, Koffi JK, Pelcat Y, Lindsay LR, Ogden NH. Predicting the speed of tick invasion: an empirical model of range expansion for the Lyme disease vector Ixodes scapularis in Canada. J Appl Ecol. 2012;49(2):457-64.

10. Ogden NH, Bouchard C, Badcock J, Drebot MA, Elias SP, Hatchette TF, et al. What is the real number of Lyme disease cases in Canada? BMC public health. 2019;19(1):849.

11. Ogden NH, Koffi JK, Leonard E, Fleming S, Monbourquette DC, Sanford C, et al. Surveillance for Lyme disease in Canada, 2009–2012. Can Commun Dis Rep. 2015;41(6):132-45.

12. Gasmi S, Ogden NH, Leighton PA, Lindsay LR, Thivierge K. Analysis of the human population bitten by Ixodes scapularis ticks in Quebec, Canada: Increasing risk of Lyme disease. Ticks Tick Borne Dis. 2016;7(6):1075-81.

13. Kurtenbach K, Hanincová K, Tsao JI, Margos G, Fish D, Ogden NH. Fundamental processes in the evolutionary ecology of Lyme borreliosis. Nat Rev Microbiol. 2006;4(9):660-9.

14. Hatchette TF, Davis I, Johnston BL. Lyme disease: clinical diagnosis and treatment. Can Commun Dis Rep. 2014;40(11):194.

15. Ogden NH, Koffi JK, Pelcat Y, Lindsay LR. Environmental risk from Lyme disease in central and eastern Canada: a summary of recent surveillance information. Can Commun Dis Rep. 2014;40(5):74-82.

16. Ogden NH, Lindsay LR, Morshed M, Sockett PN, Artsob H. The emergence of Lyme disease in Canada. Can Med Assoc J. 2009;180(12):1221-4.

Contact Us

General PHAC Inquiries https://health.canada.ca/en/public-health/corporate/contact-us.html