



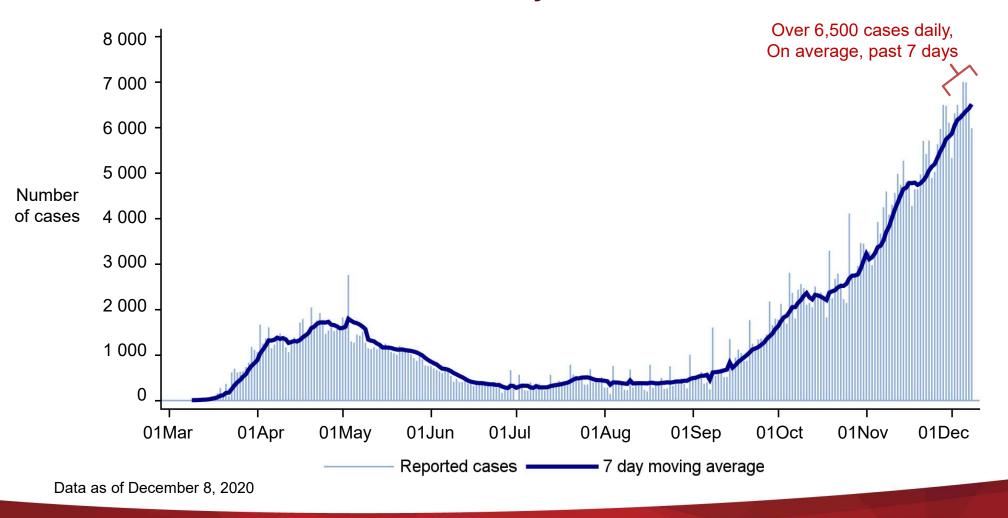
### **Update on COVID-19 in Canada: Epidemiology and Modelling**

December 11th, 2020

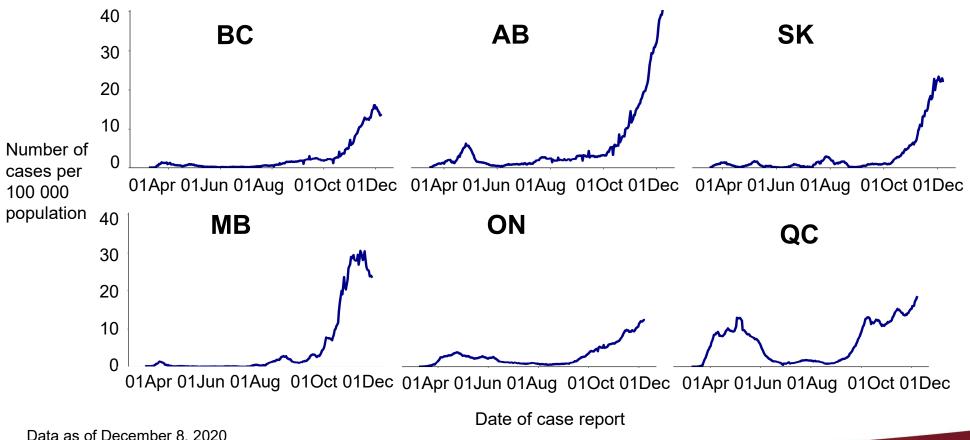


PROTECTING AND EMPOWERING CANADIANS TO IMPROVE THEIR HEALTH

### Continued rise in national COVID-19 daily case counts

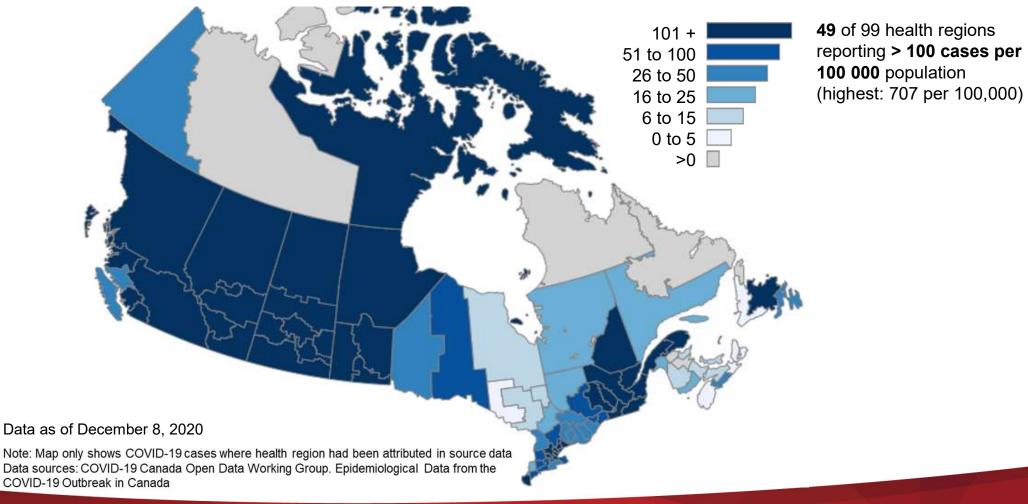


#### Rapid growth is occurring in several provinces

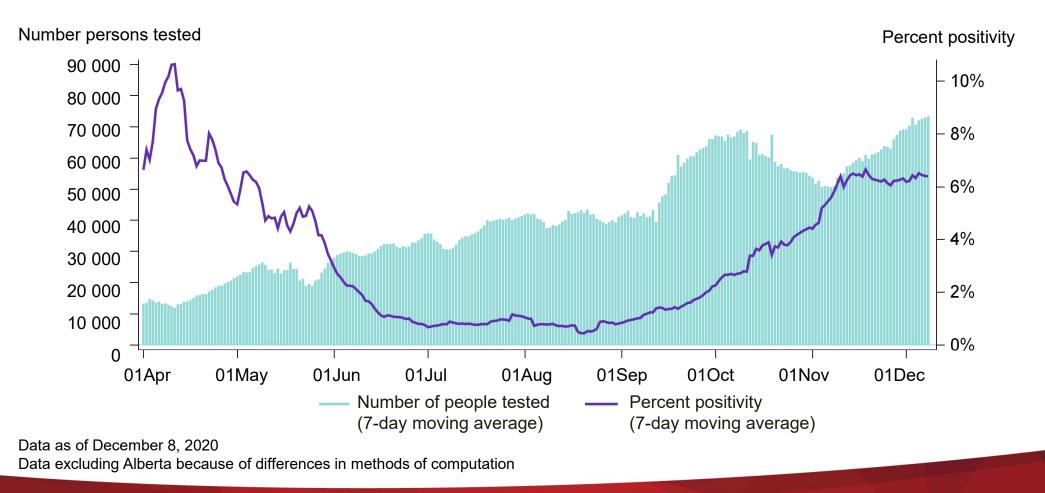


Data as of December 8, 2020

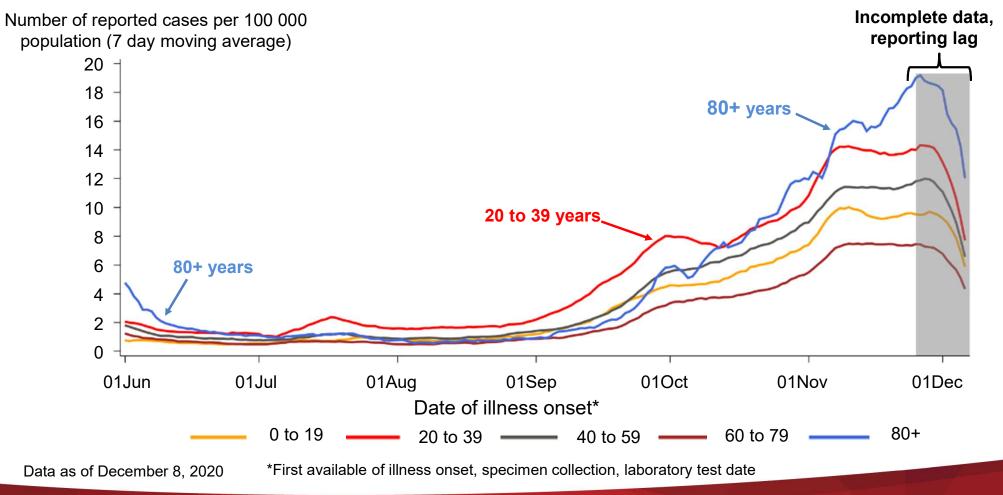
#### More health regions are reporting higher rates of COVID-19 infection



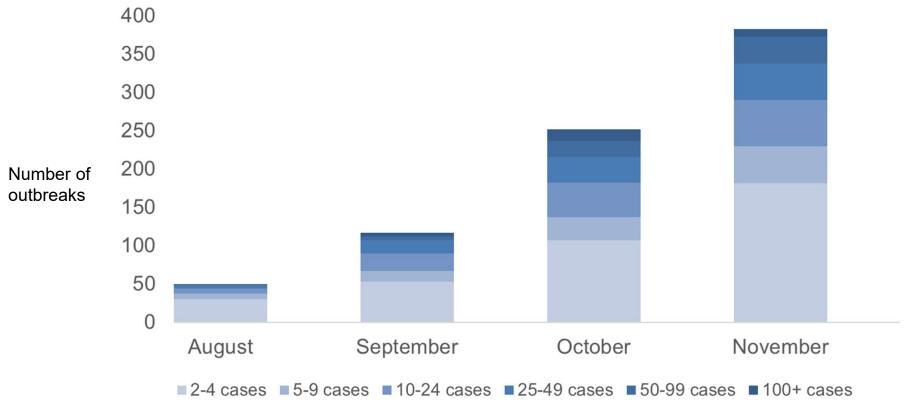
#### Nationally, the percentage of people testing positive remains high



#### Escalating incidence among high-risk adults, aged 80 years and older



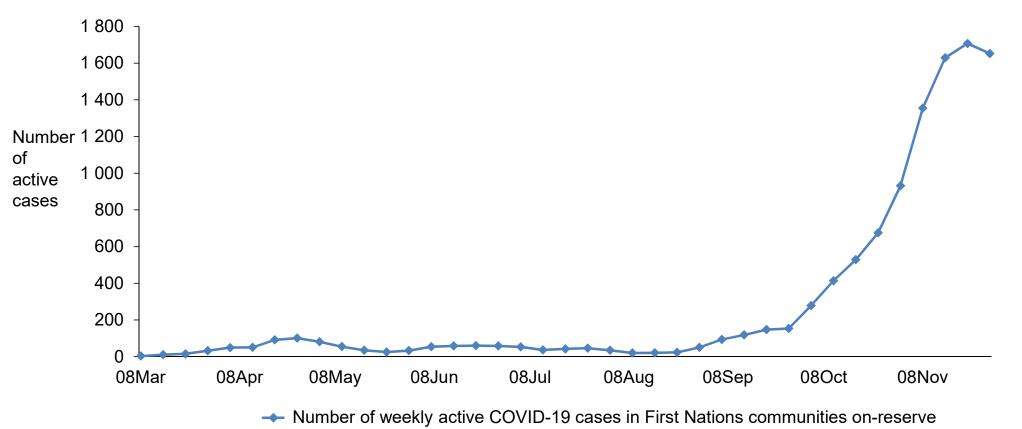
## Increasing number of outbreaks in long term care facilities\* with widespread community transmission



Data as of December 7, 2020

<sup>\*</sup> Including retirement residences. Data for December not included

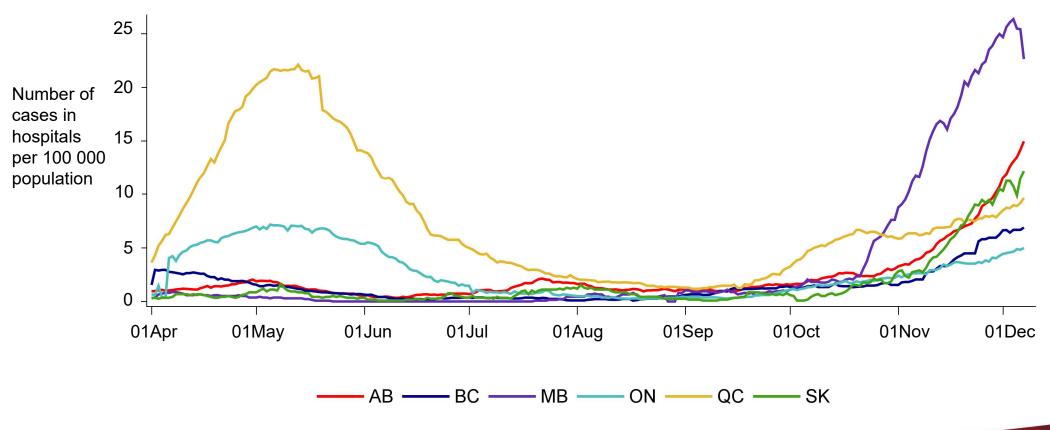
### Since September, reported COVID-19 cases have been increasing in First Nations communities



Data source: Indigenous Services Canada – by episode date

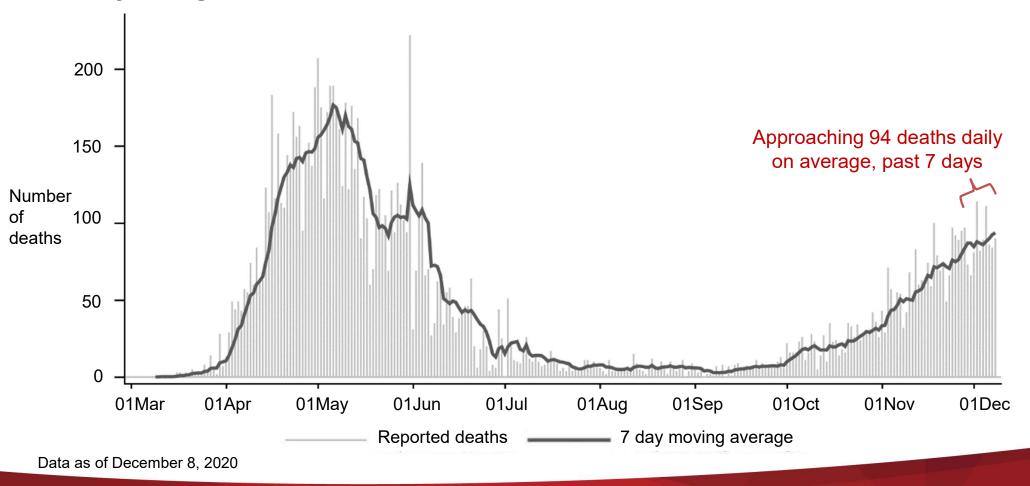
Data as of December 5, 2020

# Hospitalizations continue to increase in most provinces west of the Atlantic region

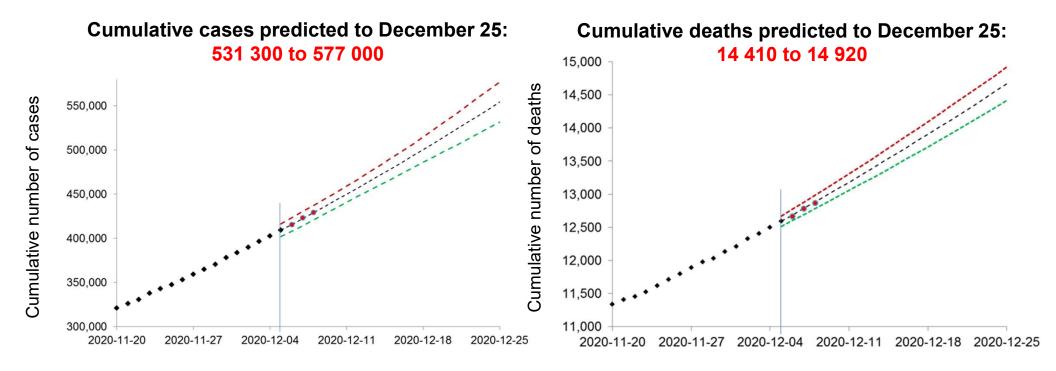


Data as of December 8, 2020

## With ongoing rapid epidemic growth, COVID-19 related deaths have been steadily rising



### Short-term forecast indicates continuation of rapid growth

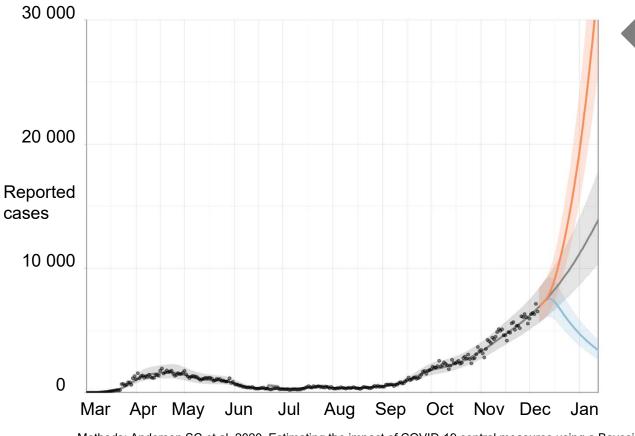


- Cumulatively reported cases in Canada by December 5
  Prediction to December 25
- Lower 95% prediction limit Upper 95% prediction limit Cases added since December 5 when the prediction was made Extrapolation based on recent trends using a forecasting model (with ranges of uncertainty)

Longer-range forecast shows overall for Canada we remain on a rapid growth trajectory

maintain

decrease



 If we <u>maintain</u> the current number of people we contact each day – the epidemic will continue to resurge: Grey line

 If we <u>increase</u> the current number of people we contact each day – the epidemic is forecast to resurge faster and stronger: <u>Orange line</u>

 If we <u>reduce</u> the current number of people we contact each day to only essential activities through combined individual precautions and public health measures – the epidemic is forecast to come under control in most locations:

**Blue line** 

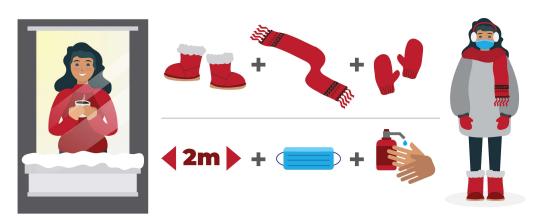
Methods: Anderson SC et al. 2020. Estimating the impact of COVID-19 control measures using a Bayesian model of physical distancing. https://www.medrxiv.org/content/10.1101/2020.04.17.20070086v1

### Combined efforts of Canadians and Public health are needed now and through the holidays

- Nationally, we remain on a rapid growth trajectory.
- When we work together to implement and adhere to more stringent controls, we can bend the curve
- Safe and effective vaccines are in sight but our combined efforts are urgently needed to prevent severe illness and death, and reduce strain on hospitals and public health systems
- Always layer up with essential public health practices

#### If you're sick, stay home. If you go out, layer up.

The more layers of protection you add, the lower your risk of infection and spreading the virus.



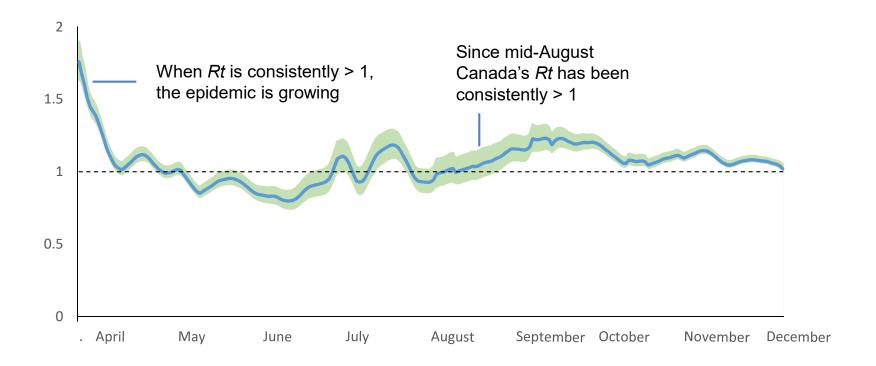
Plan Safer Holidays with the Public Health Agency of Canada's COVID-19: Plan a safe holiday or celebration planning guide:

https://www.canada.ca/en/public-health/services/diseases/2019-novel-coronavirus-infection/guidance-documents/plan-safe-holiday-celebration.html

.

#### **APPENDIX**

## Each new case in Canada is spreading infection to more than one person, keeping the epidemic in a growth pattern



Data as of December 7, 2020 Calculations are based on date of case report Canada's Rt over time

### Long-range forecast indicates that a stronger response is needed now in all large Provinces to slow the spread of COVID-19

